City of Warrenton

PAVEMENT MANAGEMENT CONDITION REPORT

Joel Conder Capitol Asset & Pavement Services



Prepared for City of Warrenton – January 2018

What is a Pavement Management System?

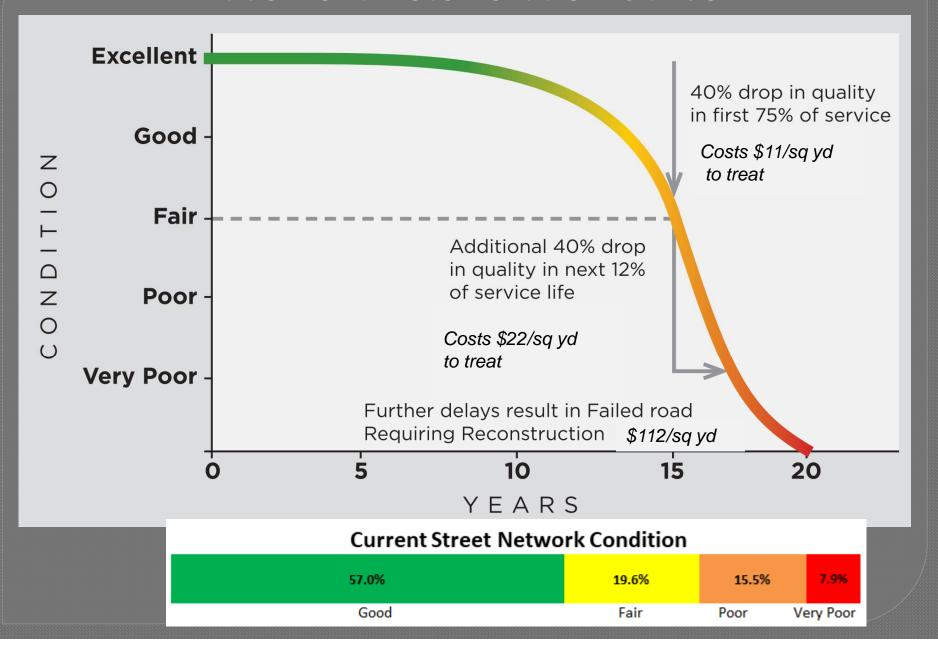
- Computerized, Inventory, Analysis, Budgeting Tool, etc..
- Shows effects of maintenance decisions, before & after
- PCI, Pavement Condition Index from 0 100
- Preferred Choice of Software on West Coast MTC
 Streetsaver, current users in Washington & Oregon at 100+ agencies

City of Warrenton Current PCI = 69

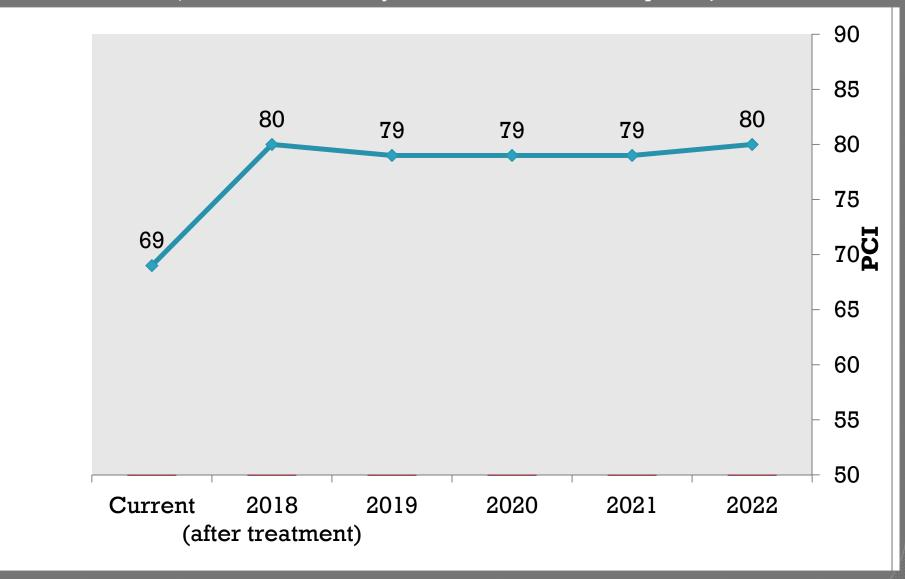
- 25.9 Centerline Miles of Paved Streets
- ■2.2 miles of Gravel streets (maintenance needs not included in report)

Condition Category	PCI Range	Percent of Network	
Good	70 to 100	57.0%	
Fair	50 to 70	19.6%	
Poor	25 to 50	15.5%	
Very Poor	0 to 25	7.9%	

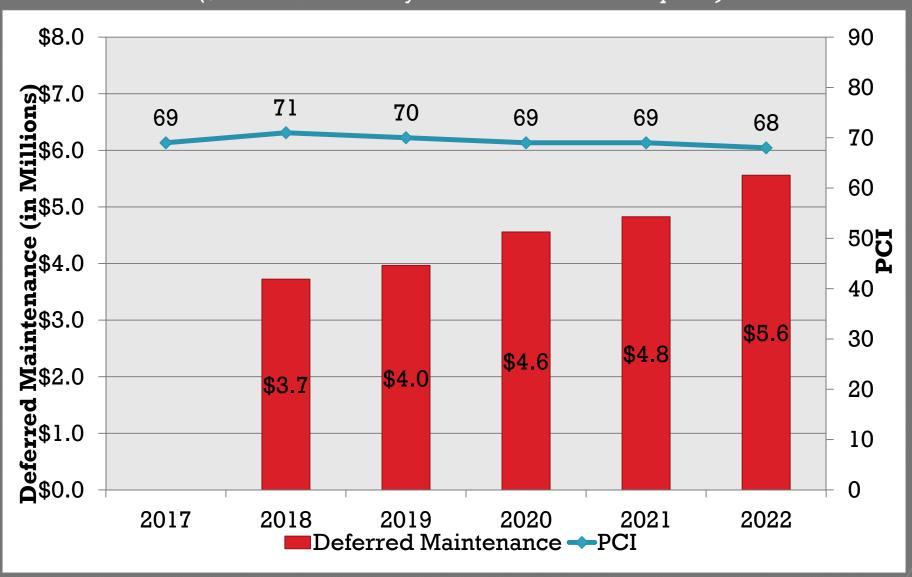
Pavement Deterioration Curve



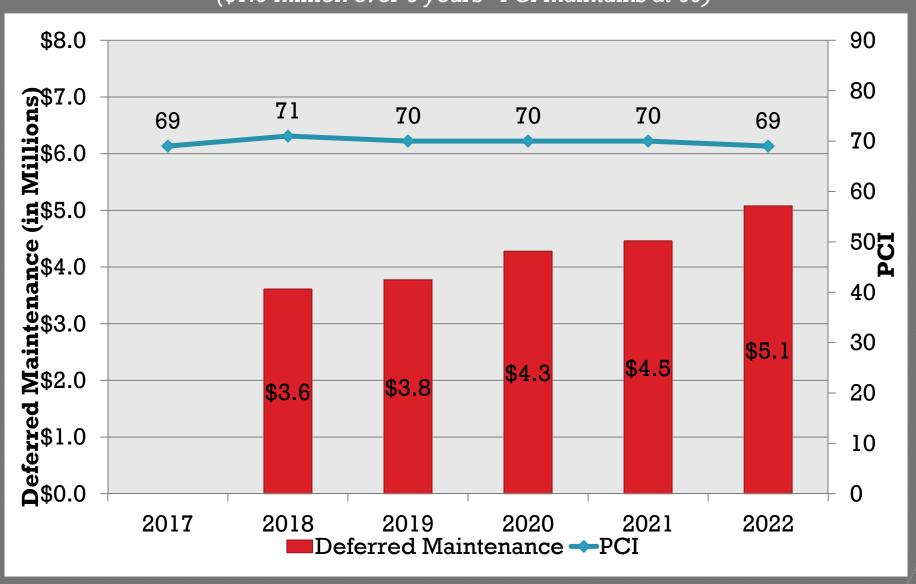
Scenario 1 – Unconstrained Needs (\$7.3 million over 5 years – PCI Increases 11 points)



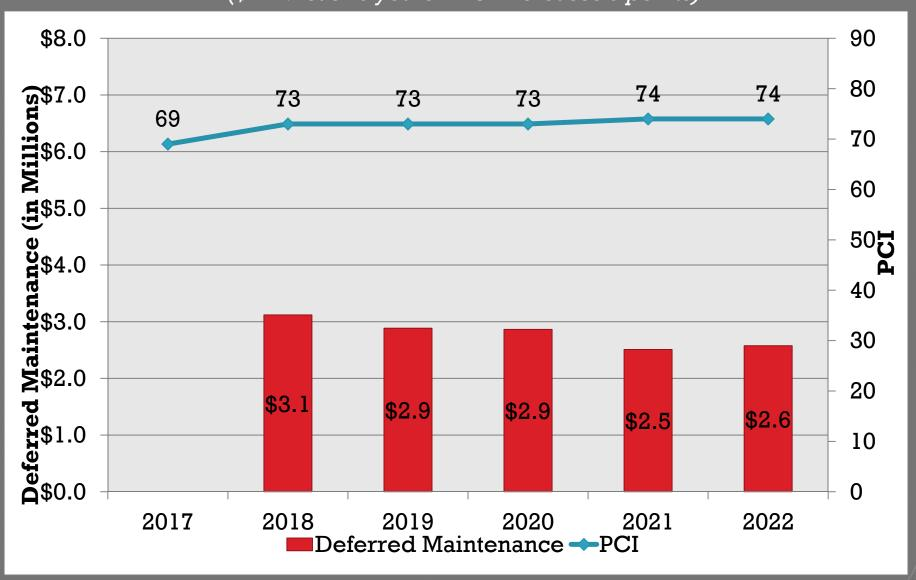
Scenario 2- Current Investment Level (\$1.5 million over 5 years - PCI decreases 1 point)



Scenario 3 – Maintain Current PCI (\$1.9 million over 5 years– PCI maintains at 69)



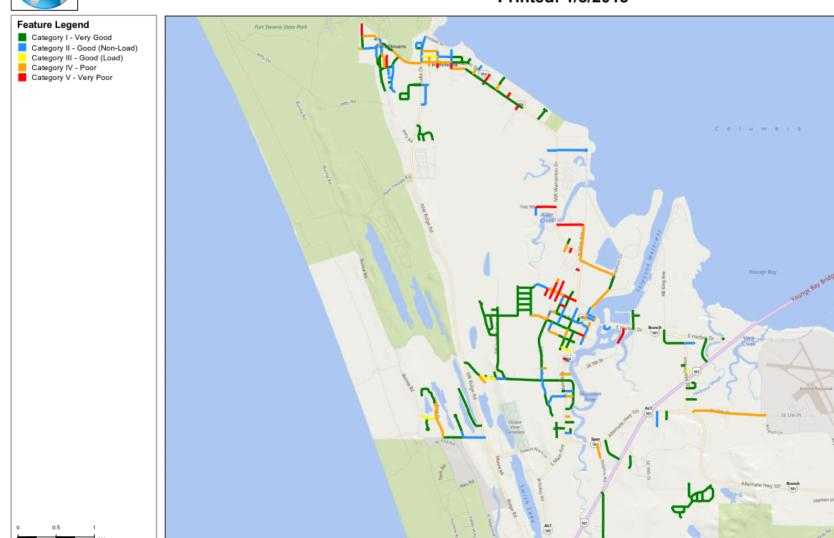
Scenario 4 – Increase PCI by 5 points (\$4.4M over 5 years – PCI increases 5 points)





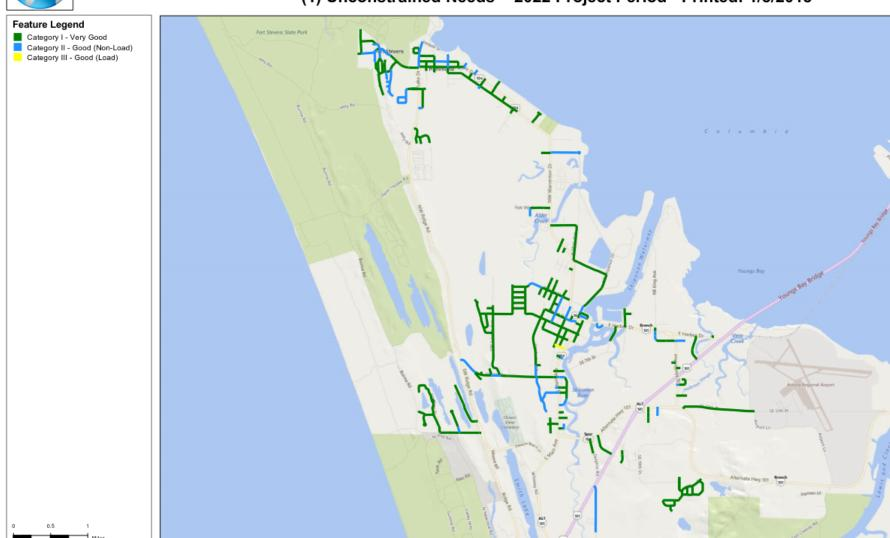
Current PCI Condition

Printed: 1/8/2018





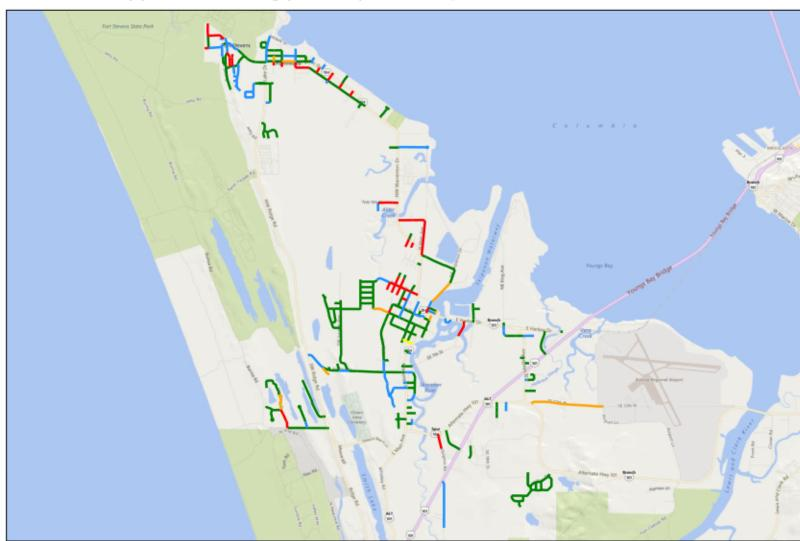
(1) Unconstrained Needs - 2022 Project Period - Printed: 1/8/2018





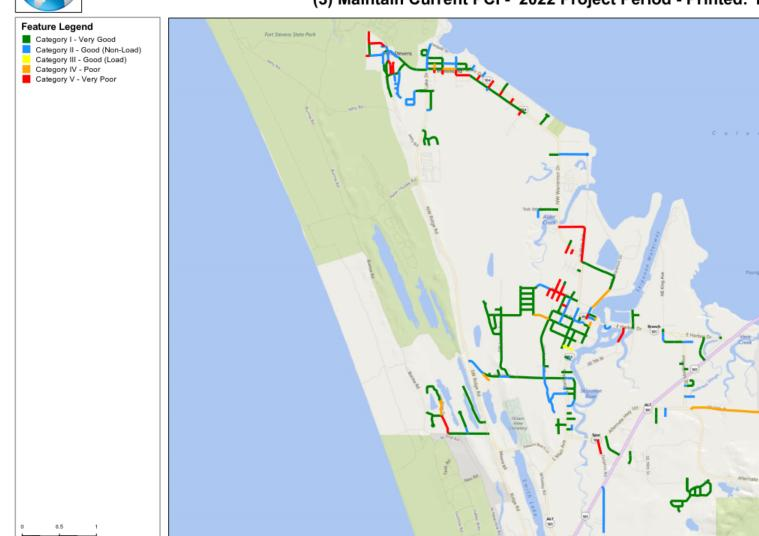
(2) Current Funding (\$300k/Yr) - 2022 Project Period - Printed: 1/8/2018







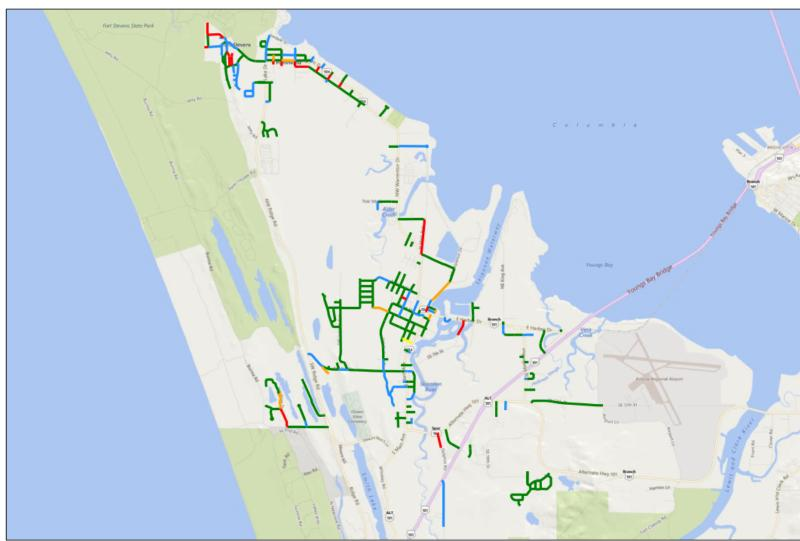
(3) Maintain Current PCI - 2022 Project Period - Printed: 1/8/2018





(4) Increase PCI 5 points - 2022 Project Period - Printed: 1/8/2018





Budget Scenarios

Average yearly budget	\$1.46 million Unconstrained	\$300,000 Current Funding	\$385,000 Maintain Current PCI	\$880,000 Increase PCI 5 points
Total budget for 5 years	\$7.32 million	\$1.5 million	\$1.9 million	\$4.4 million
Current PCI	69	69	69	69
Current % in 'Good' condition	57.0%	57.0%	57.0%	57.0%
PCI after 5 years (change)	80 (+11)	68 (-1)	69 (0)	74 (+5)
Backlog after 5 years	\$0	\$5.6 million	\$5.1 million	\$2.6 million
% 'Good' in 5 years	81.0%	65.2%	65.8%	72.3%
% 'Fair' in 5 years	19.0%	19.0%	19.3%	19.0%
% 'Poor' in 5 years	0.0%	4.7%	4.7%	3.3%
% 'Very Poor' in 5 years	0.0%	11.1%	10.2%	5.5%

QUESTIONS?

(503) 689-1330 WWW.CAPITOLASSET.NET

Joel Conder Capitol Asset & Pavement Services

