

Quality Information, Informed Choices

Labor Market Information

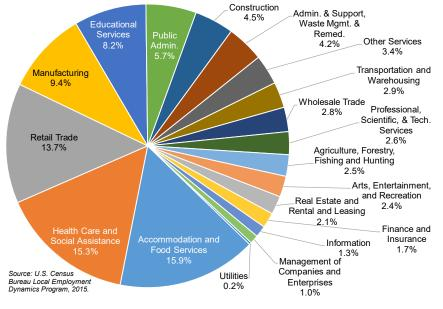
www.QualityInfo.org

Warrenton Has a Higher Share of Service, Sales, and Production Workers; Much Smaller Share of Management, Business, Science and Arts Workers than Oregon



Source: Occupation of employment of Warrenton residents, U.S. Census Bureau American Community Survey 2012 - 2016 estimates.

Which Industries Do Warrenton Residents Work In?



City of Warrenton Snapshot

2017 Population: 5,285 Civilian Labor Force: 2,548 Number of Employed: 2,474 Number of Unemployed: 74 Unemployment Rate: 2.9% Labor Force Participation Rate: 68.3%

Median Household Income: \$51,056 Per Capita Income: \$24,722 Poverty Rate: 12.7%

Source: Oregon Employment Department unofficial estimate, PSU Population Research Center and U.S. Census Bureau American Community Survey, 2012-2016 estimates.

Accommodation and Food services, Health care, Retail and Manufacturing Employ the Most Warrenton residents
According to the U.S. Census Bureau's Local Employment Dynamics Program, of the 2,524 Warrenton residents who worked in 2015, the industries that employed the most were accommodation and food services (15.9%), health care and social assistance (15.3%), retail trade (13.7%), manufacturing (9.4%) and educational services (8.2%).

About 2/3 of Warrenton residents worked within Clatsop County, while 1/3 commuted outside the county for work. The most common cities of employment for residents were Warrenton, Astoria, Seaside, Portland and Salem.

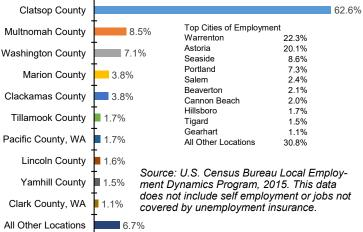
Warrenton Has a Higher Share of Residents With Some College, But Smaller Share of Those With Bachelor's Degree or Higher Education Than Oregon

■Oregon ■Warrenton 35% 26% 26% 24% 20% 12% 11% 9% 6% 6% 5% 4% 3% Less than 9th to 12th High Some Associate's Bachelor's Graduate grade, no 9th grade school college, no degree degree or graduate professional diploma degree (includes degree equivalency)

Source: U.S. Census Bureau American Community Survey 2012 - 2016 estimates for the population 25 years and older

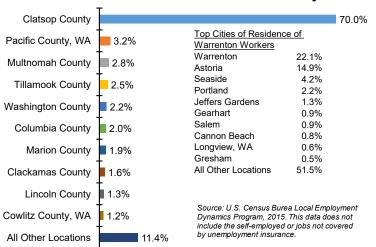
Where do Warrenton Residents Work?

62% of Warrenton Residents Work in Clatsop County



About Warrenton Jobs and Workers

70% of Warrenton Workers Live in County

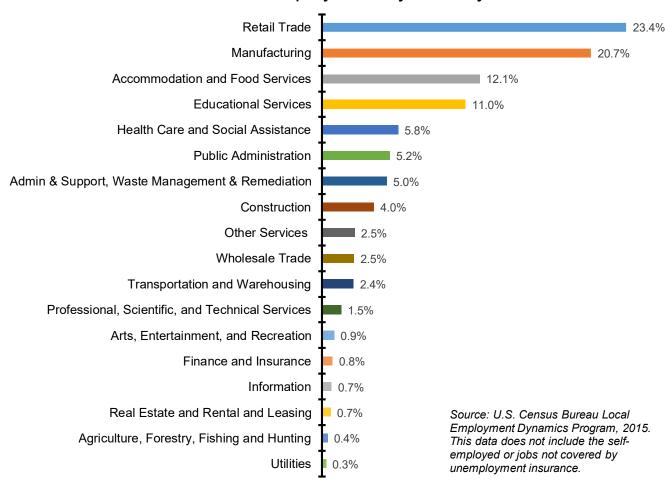


How Much Do Warrenton Jobs Pay?



Source: U.S. Census Bureau Local Employment Dynamics Program, 2015. This data does not include the self-employed or jobs not covered by unemployment insurance.

Warrenton Employment by Industry



For additional labor market or economic information contact:

Shawna Sykes, Oregon Employment Department Research Division

Phone: 503.396.7355

Email: Shawna.L.Sykes@oregon.gov Web Site: www.QualityInfo.org

For recruitment or job search assistance contact our Astoria office at: 503.325.4821